H340AJ

HYBRID ARTICULATING BOOM LIFT



Performance

Platform Height	33 ft 9 in.	10.28 m				
Working Height	39 ft 9 in.	1212 m				
Horizontal Outreach	19 ft 11 in.	6.06 m				
Up and Over Height	17 ft	5.17 m				
Swing	355 Degrees Non-Continuous					
Platform Capacity	500 lb	227 kg				
Platform Size	30 x 60 in.	0.76 x 1.52 m				
Platform Rotator	180 Degrees Hydraulic					
Jib	4 ft	1.22 m				
Range of Articulation	144 degrees (+84, -60)					
Weight	9,860 lb	4,472 kg				
Max. Ground Bearing Pressure						
(with Pneumatic Tires)	52 psi	3.65 kg/cm ²				
Drive Speed	3.7 mph	5.95 km/hr				
Gradeability	45%					
Turning Radius						
Inside	5 ft	1.52 m				
Outside	13 ft	3.96 m				

Standard Specifications

Power

Diesel Engine Kubota Z482	11.1 ho	8.3 kW
Fuel Tank Capacity	13 gal.	49.2 L
Batteries	8 x 12V	100 AH

Tires

Standard			Lug Tread Pneum					mat	atic		

Hydraulic System

Tank Capacity	5 gal.	18.92 L
Auxiliary Power	12V DC	

Standard Features

- 4 ft (1.22 m) Articulating Jib
- 355 Degree Non-Continuous Swing
- Platform 30 x 60 in. (0.76 x 1.52 m) Side Entry
- 180 Degree Hydraulic Platform Rotator
- Platform Console Machine Status Light Panel*
- 110V-AC Receptacle in Platform
- 5 Degree Tilt Alarm/Indicator Light
- 9 x 20 Lug Tread Pneumatic Tires
- Swing-Out Engine Tray

- Gull-Wing Steel Turntable Hoods
- 12V-DC Auxiliary Power
- Hourmeter
- Proportional Controls
- Control ADE® System
- Lifting/Tie Down Lugs
- Horn
- Oscillating Axle
- Cast Aluminum Control Box
- All Motion Alarm
- * Provides indicator lights at platform control console for system distress, low fuel, 5 degree tilt light, and foot switch status



- Environmentally Friendly A smaller diesel engine with a "direct electric drive system" means less fuel consumption, less noise and less environmental impact.
- Power and Performance Four separate drive motors provide four-wheel drive and terrainability that meets or exceeds the performance of comparable diesel models.
- More access The articulating jib gets you in those hard-to-reach places.
- Greater Strength Steel hoods provide added durability.

Accessories & Options

- 30 x 48 in. (0.76 x 1.22 m) Platform
- Mesh to Top Rail (Bolt-on Aluminum)
- 1/2 in. Air Line to Platform
- 9 x 20 Foam-Filled Lug Tires
- 9 x 20 Non-Marking Pneumatic Tires
- 9 x 20 Non-Marking Foam-Filled Tires
- 7 x 18 Solid Cushion Lug Tread Tires
- 7 x 18 Non-marking Solid Cushion Lug

- Tread Tires
- AC Generator
- Chassis Illumination Lights
- Platform Worklights
- Hostile Environment Kit
- Flashing Amber Beacon
- Special Hydraulic Oils
- Self Closing Gate

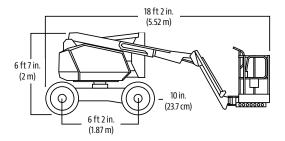
H340AJ

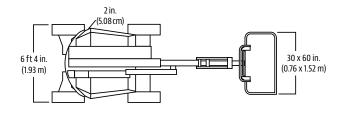
HYBRID ARTICULATING BOOM LIFT



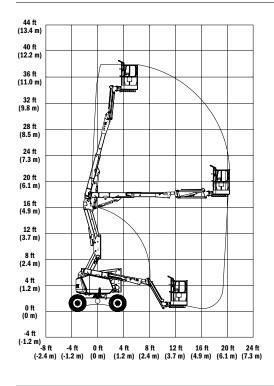
Dimensions

All dimensions are approximate.





Reach Diagram



The JLG "1 & 5" Warranty

JLG Industries, Inc. backs its products with its exclusive "1 & 5" Warranty. We provide coverage on all products for one (1) full year, and cover all specified major structural components for five (5) years. Due to continuous product improvements, we reserve the right to make specification and/or equipment changes without prior notification. This machine meets or exceeds applicable OSHA Regulations in 29 CFR 1910.67, 29 CFR 1926.453, ANSI A92.5-2006, and CSA Standard CAN3-B354.2-M82, as originally manufactured for intended applications.



JLG Industries, Inc.

1 JLG Drive McConnellsburg, PA 17233-9533 Telephone 717-485-5161 Toll-free in US 877-JLG-LIFT Fax 717-485-6417

www.jlg.com

An Oshkosh Corporation Company

H800AJ HYBRID

ARTICULATING BOOM LIFT



Performance

Platform Height 80 ft 24.38 m Horizontal Outreach 51 ft 10 in. 15.8 m Up and Over Height 32 ft 1 in. 9.78 m 360 Degrees Continuous Swing Platform Capacity 500 lb 227 kg Platform Rotator 180 Degrees Hydraulic Jib Range of Articulation 130 Degrees (+70, -60) Weight 35,520 lb 16,110 kg Drive Speed Lowered 3.45 mph 5.55 km/h Drive Speed Elevated 0.27 mph 0.43 km/h Gradeability 4WD 45% Axle Oscillation 8 in. 20.4 cm Ground Bearing Pressure 5.3 kg/cm² 76 psi Turning Radius (2WS) Inside 12 ft 6 in. 3.8 m Outside 19 ft 8 in. 6.02 m

Standard Specifications

Power Source

Diesel Engine Kubota Tier 4 Final 25 hp 18.6 kW Motor/Generator Power 28 hp 20.9 kW Fuel Tank Capacity 94.64 L 25 gal. Batteries 12V 235Ah 4D AGM Maintenance-free System Voltage 84V-DC **Battery Quantity** 14

Hydraulic System

 Capacity 21 gal. 79.5 L

Tires

 Standard 15-625 Wide Lug Tread Optimal 18 x 19.5 Foam-filled

Standard Features

- Oscillating Axle
- 180 Degree Hydraulic Platform Rotator
- 110V-AC Receptacle in the Platform
- 5 Degree Tilt Alarm/Indicator Light
- Automatic Engine Idle, Start/Stop
- Automatic Battery Charger in Hybrid Mode
- Electric Only Capability
- · Swing-Out Engine Tray
- Hourmeter
- Horn
- Control ADE® System

- Proportional Controls
- · Gull-Wing Engine Hood
- Platform Console Machine Status Light Panel*
- Lifting/Tie Down Lugs
- All Motion Alarm
- Glow Plugs (Diesel Engines)
- Platform/Ground Display Battery **SOC Indicator**
- 220V-AC 15A Charging Cable
- * Provides indicator lights at platform control console for system distress, 5 degree tilt light, and foot switch status.



Accessories & Options

- Fall Arrest Platform, Rear Entry¹: 36 x 96 in. (0.91 x 2.44 m)
- · Self-Closing Gate
- Mesh to Top Rail Bolt-on Aluminum
- Soft Touch System
- · Operator Tool Tray
- 1/2 in. Airline to Platform
- Exhaust Purifier Muffler (Diesel)
- Cold Weather Start Kit2

- Hostile Environment Kit³
- Light Package⁴
- · Platform Worklights
- Flashing Amber Beacon
- 110V-AC 15A Dual Cable Charging Kit
- Accessory Packages:
 - SkyPower[®]
- SkyWelder®
- SkyGlazier®
- Pipe Rack
- Foam-filled tires required.
 Includes glow plugs (Diesel), battery heater, oil tank heater.
 Includes console cover, boom wipers and cylinder bellows.
 Includes head and tail lights, and platform worklights.

Note: Some options may increase lead time, and some option combinations may not be available.

H800AJ HYBRID

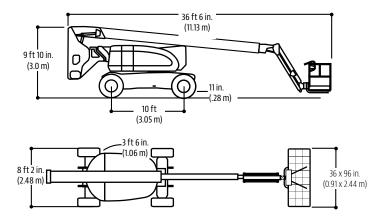
ARTICULATING BOOM LIFT



Dimensions

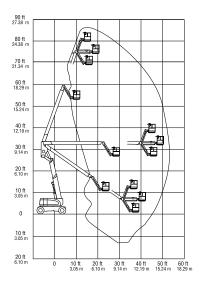
All dimensions are approximate.

H800AJ



Reach Diagram

H800AJ



The JLG "1 & 5" Warranty

We provide coverage for one (1) full year and cover all specified major structural components for five (5) years. Due to continuous product improvements, we reserve the right to make specification and/or equipment changes without prior notification. This machine meets or exceeds applicable ANSI and CSA requirements based on machine configuration as originally manufactured for intended applications. Please reference the serial number plate on the machine for additional information.



JLG Industries, Inc.

1 JLG Drive McConnellsburg, PA 17233-9533 Telephone 717-485-5161 Toll-free in US 877-JLG-LIFT Fax 717-485-6417